



#### SHIPPING WEIGHT

Weight | 1.8 lbs.

Length | 11 in.

Width | 14 in.

Height | 8 in.

#### **FINISH CHART\***

PC | Polished Chrome

SC | Satin Chrome

PB | Polished Brass

SB | Satin Brass

AB | Antique Brass

COP | Polished Copper

ACOP | Antique Copper

ORB | Oil Rubbed Bronze

PN | Polished Nickel

SN | Satin Nickel

MB | Matte Black

AN | Antique Nickel

BN | Black Nickel

PG | Polished Gold

BK | Black

WHT | White

 If selecting "WHT" or "BK" finish replace -XX with code in part number STC-XX. All other finishes replace the -XX in part number STCU-XX.

# THERMATOUCH CONTROL

# TT10-XX

The ThermaTouch Control is a 10" LCD Touchscreen Control used to operate other ThermaSol modules such as Steam Room functions, Light, Sound and Tranquility Visualization, Stereo Audio output and Ethernet connection. The control is approx. 10-2/5" Wide X 7-1/10" High X 2-3/10" Deep. It requires a wall cutout 10-2/5" Wide X 7-1/10" High and must have a clear in wall depth of 3-1/2".

# FEATURES

- Choose and download from a menu of 20 of the most popular Apps; shows, news, weather, video content, music and more
- Fully waterproof, ThermaTouch Plus can be installed anywhere: a shower, bathing area, patio, etc.
- Built-in Bluetooth®
- Ethernet connection
- WiFi-enabled capabilities ensure that users automatically receive any updates to the software right to the controller, in-home after purchase.

#### SPECIFICATIONS

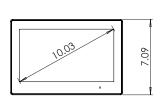
Construction | Acrylic or 6061 Aluminum Controllability | Steam, Light & Sound Audio Out | 1/8" Barrel Jack

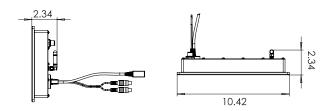
#### • Powered by Android™

- Stereo audio output
- Alexa compatible (Available Summer 2019)
- Date and Time display
- Set steam time and temperature
- Set and control preferences for two users
- Operates: steam, digital shower, light, sound and rain head.

#### Power Supply | ThermaSol PDM (10-8147)

Display | 10" Wide LCD Touch Screen





#### INSTALLATION NOTES

- Refer to ThermaSol installation Instructions Doc No. 81190 for complete instructions.
- Requires wall cut out opening of 10-2/5" Wide X 7-1/10" High X 2-3/10" Deep.
- Use Mud Ring for Tile installation and ThermaTouch Control placement (04-8544).
- Ensure 3-1/2" clearance behind the rear of the control for cable clearance.
- The control should be installed 60" inches from the floor and 6" from any wall and as far away from the steam outlet as possible.







#### SHIPPING WEIGHT

Weight | 10.65 lbs.

Length | 12 in.

Width | 16 in.

Height | 3.5 in.

# **DIGITAL SHOWER VALVE** TDS-3000

With a minimalist look desired by top architects, ThermaSol's Digital Shower eliminates the need for exposed valves and trims. The integrated system reduces installation costs and allows the budget to be invested into building a state-of-the-art shower environment.

# **FEATURES**

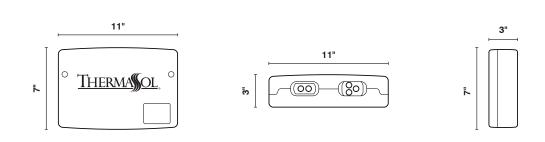
- Industry leading ceramic disc Flühs valves ensures reliability and safety
- Operates two industrial grade stepper motors . with 400 positions that take away the noise factor found with solenoid valve systems and provides precise temperature control
- . May be installed up to 30 ft. away from shower
- Three output valve Example: Rainhead, Hand Shower and Standard Showerhead
- Battery backup included •
- Output 9.25 GPM at 45 PSI
- IAPMO Approved •

# SPECIFICATIONS

Two Inputs | 1/2" FNPT

Three Outputs | 1/2" FNPT

Power Supply | Input 110VAC .5 AMP Output 15VDC, 3 AMPS Required



# INSTALLATION NOTES

- Refer to ThermaSol installation Instructions Doc No. 81216 for complete instructions.
- Digital Shower Valve must be accessible do not seal into walls. ٠



THERMA	SLSRXX-XX	and Sound Rain S	'ystem *F	Rough-In Guide*
		Construction Controllability Function Lights	Signature,	Rain System 6061 Billet Aluminum ThermaTouch, Signatouch .18 High Power LED lights ", 40-80 PSI, 1.8GPM
SQUARE	ROUND	Audio		
Lighting 18 special high intensit Full color spectrum- All Color Changing "Mood I Preset Chroma Therapy Custom user programm Voice Response Feedba	<ul> <li>y LED Lights (R,G,B)</li> <li>on = white light</li> <li>Lighting"</li> <li>y Chakras</li> <li>hable "any color"</li> <li>Multi-Channel Hi-Power Mosfet Amplifier</li> <li>Built-in Subwoofer</li> <li>High-frequency Tweeters</li> <li>Voice Response Feedback</li> <li>Bluetooth module</li> </ul>			osfet Amplifier
Installation Notes: Overall size is 10.0" SQ or Dia (if approx. 7.00" X 5.75" cutout in th one piece and extends into the co clearance. Use a 3/8" compressio connect to the Rainhead. Use onl for any shower connection. Refer sized template and detailed insta	ne shower ceiling. The unit is eiling space 7.0" plus plumbi on fitting and a flexible potal y potable water and approve r to ThermaSol Installation I	s self-contained as ng connection ole waterline to ed plumbing fittings nstructions for a full-	Finish Chart: Select desired finish and re PC = Polished Chrome SC = Satin Chrome PB = Polished Brass SB = Satin Brass AB = Antique Brass COP = Polished Copper ACOP = Antique Copper	Pplace XX with code. PN = Polished Nickel SN = Satin Nickel BN = Black Nickel MB = Matte Black AN = Antique Nickel PG = Polished Gold ORB = Oil Rubbed Bronze WHT = White
Product Specification: A self-contained, Light and Sound GPM Max. at 80 PSI and requires				
Shipping Information: Weight13 lbs. Length15 in. Width15 in. Height14 in.	800.776.0712	tance please contact ThermaSol at 1 or <u>sales@thermasol.com</u> <u>om</u> for a complete product definition		
$\begin{array}{c} & & & & \\ & & & & \\ & & & & \\ & & & & \\ & & & \\ & & & \\ & & & \\ & & & & & \\ & & & & \\ & & & & \\ & & & & \\ & & & & & \\ & & & & \\ & & &$	$\frac{1}{2}$	10.00 10.00 7.50 Top of Pipe		Water Supply connection pipe